# Effect of milling speed on the formation of Ti-6Al-4V via mechanical alloying

P Daswa<sup>1</sup>, Z Gxowa<sup>1</sup>, MJI Monareng<sup>1</sup> and K Mutombo<sup>1</sup>

<sup>1</sup>Light Metals, Materials Science & Manufacturing, Council for Scientific and Industrial Research, Meiring Naudé Road, Brummeria, Pretoria 0185, South Africa

#### KMutombo@csir.co.za

**Abstract.** Ti-6Al-4V alloys are well known for good corrosion resistance, excellent surface oxide biocompatibility and high specific strength. This paper investigates the influence of milling parameters on the formation of Ti-6Al-4V alloy processed using mechanical alloying. A mixture of CP Ti and master alloy (60Al-40V) powder were milled using a high energy ball mill (HEBM) in order to produce a mechanically alloyed Ti-6Al-4V alloy powder. Milling was carried out at a constant milling time of 5 hours at varying speeds of 800, 900, 1000 and 1100 rpm in order to investigate the influence of speed on the formation of Ti-6Al-4V alloy. Scanning electron microscopy with energy dispersive analysis (EDX) and X-ray diffraction (XRD) were performed on the mechanically alloyed powder to investigate the chemical homogeneity and the formation of alpha ( $\alpha$ ) and beta ( $\beta$ ) phase during the mechanical alloying of CP Ti and 60Al-40V.

#### 1. Introduction

Titanium and its alloys have been widely used for aerospace and biomedical applications due to its low modulus of elasticity, excellent corrosion resistance, and high strength to weight ratio, good biocompatibility and attractive mechanical properties [1–6]. The most commonly used Ti alloy is the Ti-6Al-4V alloy which contains aluminium and vanadium as major alloying elements. They fall in the two phase  $(\alpha + \beta)$  region where aluminium acts as an alpha  $(\alpha)$  stabilizer and vanadium as a beta  $(\beta)$  stabilizer [1,3,6]. The formation of  $\alpha$  and  $\beta$  phase leads to the attainment of a variety of microstructures and property combinations in the alloy.

Ti-6Al-4V alloy has been usually produced using the conventional melting and casting process routes, followed by thermomechanical processes such as forging and extrusion. These process routes are associated with problems such as high costs, high energy consumption and excessive loss of material [3–7]. Recently, it has been shown that the abovementioned problems can be overcome by using powder metallurgy and solid state production techniques [3]. Powder metallurgy methods such as mechanical alloying have become a viable and promising route for cost effective fabrication of Ti alloys. The mechanical alloying process involves the transfer of material by repeated deformation, cold welding, fracturing of blended powder particles in a high energy ball mill to produce an alloy through highly energetic ball collisions [3,8]. This process is capable of producing nanosized structures, metallic alloys (high temperature resistant, high entropy), composites (metals-polymers-oxides), nano-crystallines (alloys & composites), and high temperature alloys [3,8]. Therefore the current study aims to investigate the influence of milling parameters on the formation of the Ti-6Al-4V alloy powder produced via mechanical alloying.

# 2. Experimental Procedure

#### 2.1. Starting materials


The starting materials were CP Ti powder (99.5 wt. %) and the master alloy containing (60 wt. % Al - 40 wt. % Al) according to suppliers. The titanium powder was ASTM Ti Grade 2 quality with particles of 100 mesh (-150  $\mu$ m) particle size range. The master alloy powder had a particle size of -45  $\mu$ m.

#### 2.2. Method

CP Ti and master alloy (60Al-40V) powders were mixed in the proportions of 90% CP Ti and 10% master alloy. The mixture was milled using the Simoloyer high energy ball mill (HEBM), using a high strength stainless steel jar in order to produce a mechanically alloyed Ti-6Al-4V alloy powder. The mill charge was composed of 100g powder blend and 2000 g 5 mm diameter 100Cr6 stainless steel milling balls giving a ball to powder ratio of 20:1. Milling was carried out at speeds of 800, 900, 1000 and 1100 rpm with constant milling duration of 5 hours in order to investigate the effect of milling speeds on the formation of the Ti-6Al-4V alloy. Scanning electron microscopy (SEM) with energy dispersive analysis (EDS) was used to study the morphology and chemical analysis using a JEOL® JSM-6510 instrument with a tungsten electron gun. X-Ray powder diffraction analysis was carried out in a PAN analytical X-Pert X-Ray diffractometer with Cu K $\alpha$  radiation ( $\delta$  = 1.5421 Å). Several powder samples were analysed over the 2 $\theta$  range of 5 – 90°, with a scanning step size of 2 $\theta$  = 0.026°, and a scan rate of 58 seconds/step. The resulting diffraction patterns were analysed using X'Pert-HighScore® analysis software package.

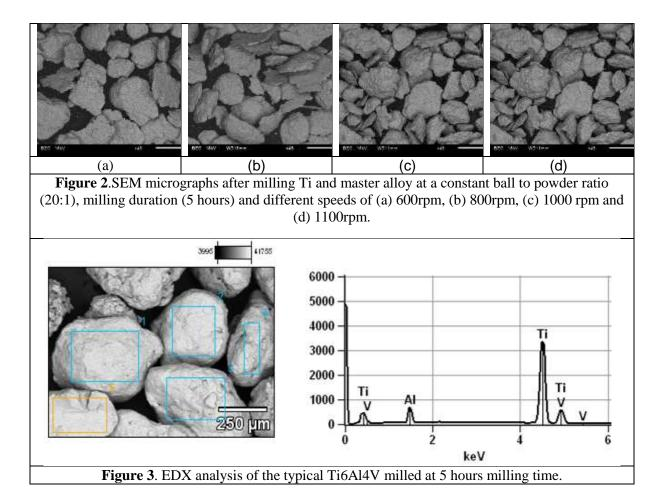
## 3. Results and Discussion

Figure 1 shows micrographs of CP Ti and 60Al40V master alloy powder in the as-received condition after mixing (Figure 1). Individual powders had fine and coarse particles.



**Figure 1.** Scanning electron microscopy (SEM) micrograph of as-received (a) CP Ti, (b) 60Al-40V master alloy and (c) mixture of CP Ti and 60Al-40V powders.

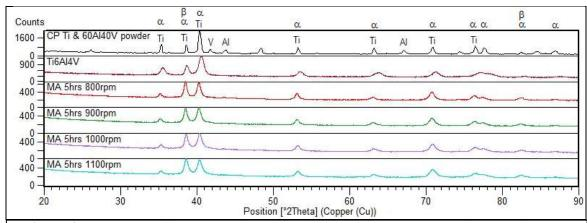
Figure 2 shows micrographs of the mechanical alloyed powder at different speeds of 800, 900 and 1000 and 1100 rpm using a constant milling duration of 5 hours. It is worth noting in figure 2 that with varying speeds there were no significant changes taking place in the powder so this might mean that the change of speed had no effect on the formation of the alloy. The Ti-6Al-4V alloy powder was already formed at a speed of 800 rpm with a milling duration of 5 hours and this was confirmed by the EDS results in Figure 3 and in Table 1. EDS analysis was done on a few powder particles of different milling speeds in order to confirm the formation of Ti-6Al-4V alloy. Table 1 shows the EDS results of the powder particles at different speeds. It can be seen that with all the different milling speeds, there was no significant change in the chemical composition of the powder and Ti-6Al-4V alloy had formed.



**Table 1**.EDS analysis results in wt.% of the as -mixed and mechanically alloyed powders of Ti-6Al-4V for 5 hours at varying speeds of 800, 900, 1000, 1100 rpm.

Elements	As-mixed	800 rpm	900 rpm	1000 rpm	1100 rpm
Ti (wt. %)	90	90.84	89.4	91.25	89.03
Al (wt. %)	6	5.73	6.70	5.47	6.32
V (wt. %)	4	3.43	3.90	3.28	4.65

The X-Ray diffraction (XRD) analysis of the milled CP Ti and 60Al-40V master alloy is shown in Figure 4. XRD patterns of Ti-6Al-4V before mechanical alloying, standard Ti-6Al-4V alloy and after mechanical alloying for 5 hours using different milling speeds are revealed. Mechanically alloyed samples' XRD results were compared with standard Ti6Al4V XRD to confirm the formation of the alloy produced using mechanical alloying. It is worth noting that after 5 hours of milling, Ti peaks had broadened whereas Al and V peaks had disappeared with all different milling speeds.



**Figure 4.**XRD results of the (a) CP Ti and 60Al40V powder, (b) standard Ti6Al4Valloy and mechanically alloyed CP Ti and master alloy for 5hours at different speeds of (c) 800 rpm, (d) 900 rpm, (e) 1000 rpm and (f) 1100 rpm.

## 4. Discussion

Milling CP Ti and 60Al-40V master led to the formation of Al rich phase and V rich phase as revealed by the EDX analysis (Figure 3 and Table 1). This is a result of the chemical segregation caused by the high energy milling process. The repeated cold welding and fracturing of particles and increased density of crystalline defects and dislocations leads to the diffusion of Al and V which also led to the broadening of the mechanical alloyed XRD peaks [3]. Aluminium and vanadium dissolve in the Ti and forms a homogeneous Ti (Al, V) solid solution or phase depending on Al or V content.

The Al and V rich phases are revealed by the XRD analysis (Figure 3) to be  $\alpha$ -phase and  $\beta$ -phase respectively. Increasing the rotational speed proportionally increases the kinetic energy input in the ball milling, which was expected to affect the formation of  $\alpha$  and  $\beta$ -phase. However, varying milling speeds within the range of 800 to 1100 rpm, evidently is not affecting the formation of  $\alpha$  and  $\beta$ -phase.

## 5. Conclusions

A mixture of CP Ti and 60Al-40V powder were milled using a high energy ball mill at speed range of 800 to 1100 rpm and at constant time of 5 hours. The following conclusions were drawn:

- The high energy milling process may lead to the formation of  $\alpha$ -phase (hcp) and  $\beta$ -phase (bcc) which are stabilized aluminium and vanadium respectively.
- The formation of Ti6Al4V is not affected by the milling speed within the rotation range of 800 to 1100 rpm
- Ti-6Al-4V alloy can be produced using high energy ball milling process.

#### References

- [1] R. Department of A. P. and M. E. D. of E. M. Pederson, "Microstructure and Phase Transformation of Ti-6Al-4V," pp. 27–30, 2002.
- [2] M. Wojtaszek, T. Sleboda, A. Czulak, G. Weber, and W. A. Hufenbach, "Quasi-Static and Dynamic Tensile Properties of Ti-6Al-4V Alloy," *Arch. Metall. Mater.*, vol. 58, no. 4, 2013.
- [3] A. Mahboubi Soufiani, F. Karimzadeh, and M. H. Enayati, "Formation mechanism and

- characterization of nanostructured Ti6Al4V alloy prepared by mechanical alloying," *Mater. Des.*, vol. 37, pp. 152–160, 2012.
- [4] J. Yang, H. Yu, J. Yin, M. Gao, Z. Wang, and X. Zeng, "Formation and control of martensite in Ti-6Al-4V alloy produced by selective laser melting," *Mater. Des.*, vol. 108, pp. 308–318, 2016.
- [5] Q. Chao, P. D. Hodgson, and H. Beladi, "Ultrafine grain formation in a Ti-6Al-4V alloy by thermomechanical processing of a martensitic microstructure," *Metall. Mater. Trans. A Phys. Metall. Mater. Sci.*, vol. 45, no. 5, pp. 2659–2671, 2014.
- [6] I. P. Semenova, M. K. Smyslova, K. S. Selivanov, R. R. Valiev, and Y. M. Modina, "Enhanced fatigue properties of Ti-6Al-4V alloy turbine blades via formation of ultra-fine grained structure and ion implantation of surface," *IOP Conf. Ser. Mater. Sci. Eng.*, vol. 194, no. 1, 2017.
- [7] G. M. Ter Haar and T. H. Becker, "Selective laser melting produced Ti-6Al-4V: Post-process heat treatments to achieve superior tensile properties," *Materials (Basel).*, vol. 11, no. 1, 2018.
- [8] C. Suryanarayana, "Mechanical Alloying and Milling Mechanical Engineering," *Prog. Mater. Sci.*, vol. 46, pp. 1–184, 2001.

## **Reviewers' Comments**

Done		
It was revised accordingly		
Corrected according to the guidelines		
The image was changed		
Micrographs of the individual powders have		
been inserted		
Checked		
No mixing equipment was used. The		
powders were mixed to make 90% CpTi		
and 10% 60Al40V.		
This was rectified.		
Micrographs of individual powders have		
been used		
The base decises of VDD analysis does to		
The broadening of XRD peaks due to		
milling has been addressed that its due to		
repeated cold welding and etc		
Some processing techniques might not be		
revealed in this paper.		
The main focus of the paper is to		
investigate the effect of milling speed on the		
formation of Ti64. No iron contamination		
was found on the powders.		